# USER MANUAL

## Demagnetizer

Advanced vinyl record and CD demagnetizer

Dear music lover,

Thank you for purchasing a Wonder Audio Labs Demagnetizer.

In order to achieve maximum performance and reliability you should study these instructions for use carefully.



Warning of a hazard for the user, the unit or possible misuse.



Important notice.

## Safety instructions



AC outlet voltages vary from country to country. Before connecting to the mains, make sure that the voltage in your area meets the voltage requirements printed on the power supply. The power supply is used to connect/disconnect the unit from the mains. Make sure that the power supply is easily accessible at all times. Never handle the device, the power supply while your hands are wet or damp. Avoid letting liquids enter the device or the power supply. Never place any item containing liquid, such as a flower vase on or near the device. Never spill any liquid on the device or the power supply. Never place any naked flame sources, such as lighted candles on or near the device. The product shall not be used in damp or wet locations, next to a bathtub, sink, swimming pool or any other similar conditions.



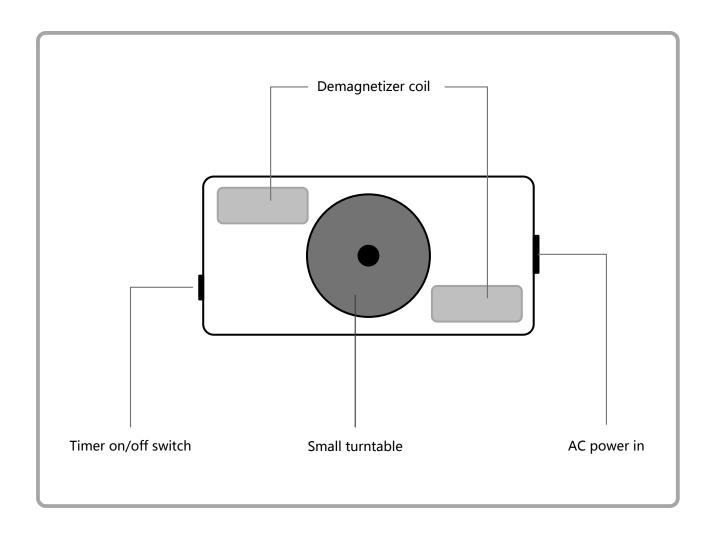


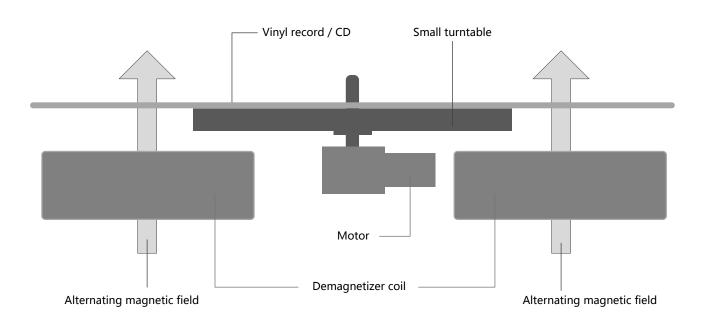


To reduce the risk of electric shock, do not remove cover. No user-serviceable parts inside.

Refer only to qualified Wonder Audio Labs service personnel for service.

## SYSTEM TECHNOLOGY DESCRIPTION

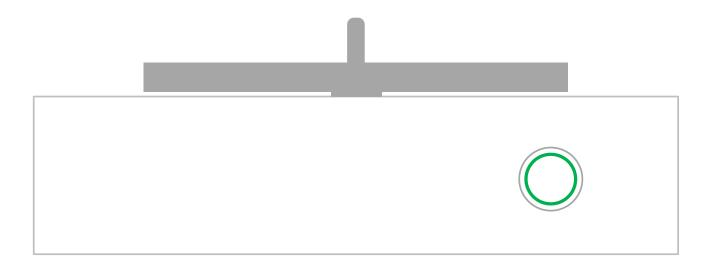




## • TECHNICAL SPECIFICATIONS

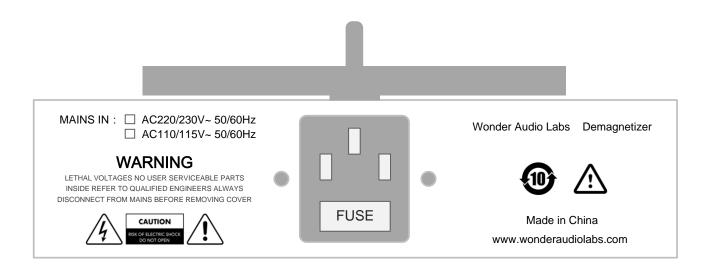
ITEM	PARAMETER
Frequency	50 Hz/60Hz
Demagnetizer coil	85Ω
Timer IC	NE555
Motor	DC6V40RPM
Power supply	AC 110/115V, AC 220/230V, 50/60Hz
Power consumption	200 Watts
Weight	> 6.5 kg - net
Dimensions	170mm W   45mm H   330mm D

#### FRONT PANEL OVERVIEW



Press the power button to start demagnetization and trigger the timer countdown. It will automatically shut down after about 25 seconds and stop demagnetization.

#### REAR PANEL OVERVIEW



The Demagnetizer is equipped with an IEC 320 mains inlet socket. Use the supplied mains cable to connect the unit to the local mains supply. The mains fuse and a spare are located in the compartment next to the mains in on the rear panel.

#### WARRANTY INFORMATION

Wonder Audio Labs warrants this product to be free from defects in materials and workmanship for one year from the original date of purchase from an appointed Wonder Audio Labs dealer and agrees to covers the cost of parts and associated labour required to correct such defects, subject to terms & conditions.

This Warranty is offered to the first purchaser only.

Any valves supplied with the unit are warranted for three months from the original date of purchase.

If the product fails in normal domestic use and during the Warranty period due to the above described faults or defects, Wonder Audio Labs will at its discretion, repair or replace the item free of charge within a reasonable time once it has been returned to Wonder Audio Labs or an appointed Wonder Audio Labs dealer or service engineer.

Wonder Audio Labs is not liable for any shipping charges incurred whilst transporting the product to or from Wonder Audio Labs or an appointed Wonder Audio Labs dealer or ervice engineer, should the item require service or repair during or after the Warrant period.

If the product must be shipped, please use the original packaging materials and include a copy of the original sales receipt alone with a note explain, In as much detail as possible, the problems you are experiencing with the unit.

Only use a reputable Courier Service or Shipping Agent, and ensure you're your product is insured during transit.

Any servicing, repairs or modifications not authorized by Wonder Audio Labs, or carried out by persons other than appointed Wonder Audio Labs service engineers Will invalidate an warranty.

#### This Warranty does NOT cover:

Damage sustained whilst in the possession of a shipping agent, retailer or consumer and not caused as a direct result of defects in materials or workmanship.

Damage caused by normal wear and tear.

Damage or defects caused by abnormal or unreasonable use.

Damage caused by accident, acts of nature, misuse or neglect.

Damage caused by a failure to follow the operating and installation instructions supplied with the product.

Damage caused by improper or careless cleaning.

Wonder Audio Labs reserves the right to refuse warranty for any component of which the serial number has been removed, defaced or tampered with.

Registration	<b>Date</b>	
ite gion anon	Dan	

Registration	No.	

## **WARRANTY REGISTRATION**

< Please use BLOCK LETTER to fill the form for registration >

Brand & Model	
Date of Purchase	
Serial Number	
Customer Name	Telephone
Address	
E-mail Address	

#### **IMPORTANT**

This warranty card will be voided if not filled and returned together with copy of purchase invoice within 14 days from the date of purchase.

We thank you for your confidence in our products. We guarantee warranty the products you have purchased to be free of defects under the following condition:

## **WARRANTY CONDITIONS**

- 1. One year free-of-charge service is provided to the original purchaser from the date of purchase including parts and labour (excluding transportation & outdoor service charges).
- 2. This warranty does not cover routine inspection, adjustment or conversion of any kinds.
- 3. This warranty does not cover cabinets, grilles, cables, chassis, and other exterior finish.
- 4. Damages arising from accidents, alteration, negligent and improper installation, misuse, breaking, vibration, abuse and improper repairs are not covered by this warranty.
- 5. Products with serial number removed, altered, or defaced are not covered by this warranty.
- 6. This warranty applies to the equipment that has been used under local voltage (220V ±10% / 110V ±10%).
- 7. This warranty does not apply to a product that has been used for non-domestic purpose.

### CONTACT INFORMATION



#### William Tam

Phone: HK +852 90413087 China +86 13534122331

E-mail: williamtamkc@yahoo.com.hk

Shenzhen Runtang Audio Technology Co., Ltd

www.wonderaudiolabs.com

copyright @2024 Wonder Audio Labs. All rights reserved